

By C. Keith Conners, Ph.D.

# **Parent**

# **Assessment Report**

Child's Name/ID: Mchaela W

Age: 2 years and 11 months

Gender: Female

Birth Date: February 25, 2006 Childcare Setting/School Grade: Childcare Center

Parent's Name/ID: Ms. W

Administration Date: February 20, 2009

Assessor Name: ES
Data Entered By: ML

Normative Option: Gender-specific norms

This Assessment Report is intended for use by qualified assessors only, and is not to be shown or in any other way provided to the respondent or any other unqualified individuals.



# **Summary of Results**

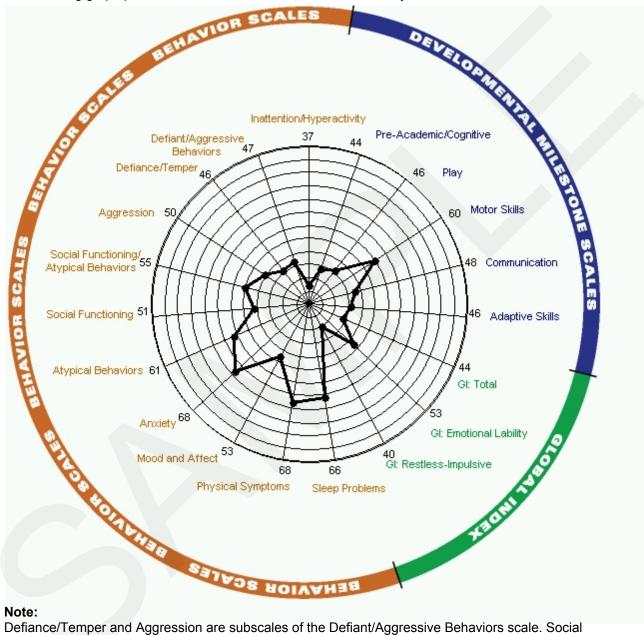
### **Response Style Analysis**

Scores on the Validity scales do not indicate a positive, negative, or inconsistent response style.

Admin Date: 02/20/2009

#### Overview of Scores

The following graph provides *T*-scores for each of the Conners Early Childhood–P scales.



#### Note:

Defiance/Temper and Aggression are subscales of the Defiant/Aggressive Behaviors scale. Social Functioning and Atypical Behaviors are subscales of the Social Functioning/Atypical Behaviors scale. Sleep Problems is a subscale of the Physical Symptoms scale.

## **Summary of Elevated Scores**

The following section summarizes areas of concern for Michaela W based on her parent's ratings. Note that areas that are not a concern are not reported in this summary.

#### **Behavior Scales**

The *T*-scores for the following Conners Early Childhood Behavior scales are **elevated** (i.e., *T*-score = 65 to 69), indicating more concerns than are typically reported: Anxiety (T = 68), Physical Symptoms (T = 68) and Sleep Problems (T = 66).

### **Impairment**

The parent reports that Michaela W's problems occasionally (rating = 1) seriously affect her learning, and interactions with other children.

### Conners Early Childhood-P Results and IDEA

Copyright © 2009 Multi-Health Systems Inc. All rights reserved.

Scores suggest possible consideration for IDEA 2004 eligibility in the following area(s): Developmental Delay-Emotional, Emotional Disturbance and Other Health Impairment.

# **Cautionary Remarks**

This Summary of Results section provides information only about areas that are a concern. Please refer to the remainder of the Assessment Report for further information regarding areas that are not elevated or could not be scored due to too many omitted items.



Admin Date: 02/20/2009

### Introduction

The Conners Early Childhood–Parent (Conners Early Childhood–P) is an assessment tool used to obtain a parent's observations about his or her child's behavior. This instrument is designed to assess a wide range of behavioral, emotional, social and developmental issues in young children. When used in combination with other information, results from the Conners Early Childhood–P can provide valuable information to aid in assessment and guide intervention decisions. This report provides information about the parent's assessment of the child, how he/she compares to other children, and which scales are elevated. See the *Conners Early Childhood Manual* (published by MHS) for more information.

This computerized report is an interpretive aid and should not be given to parents or other unqualified users, or used as the sole criterion for clinical decision-making. Administrators are cautioned against drawing unsupported interpretations. Combining information from this report with information gathered from other psychometric measures, interviews, observations, and review of available records will give the assessor a more comprehensive view of the child than might be obtained from any one source. This report is based on an algorithm that produces the most common interpretations for the obtained scores. Administrators should review parent's responses to specific items to ensure that these interpretations apply to the child being described.

# **Response Style Analysis**

The following section provides the parent's scores for the Positive and Negative Impression scales and the Inconsistency Index.

### **Positive Impression**

The Positive Impression score (raw score = 0) does not indicate an overly positive response style.

### **Negative Impression**

The Negative Impression score (raw score = 0) does not indicate an overly negative response style.

#### **Inconsistency Index**

The Inconsistency Index score (raw score = 0) does not indicate an inconsistent response style.



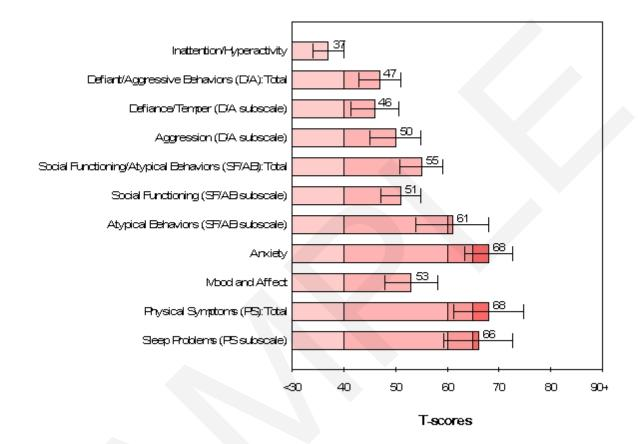
Admin Date: 02/20/2009

Page 4 ve

Copyright © 2009 Multi-Health Systems Inc. All rights reserved.

## Behavior Scales: T-scores

The following graph provides *T*-scores for each of the scales. The error bars on each bar represent Standard Error of Measurement (*SEM*) for each scale score. For information on *SEM*, see the *Conners Early Childhood Manual*.



Admin Date: 02/20/2009

Copyright © 2009 Multi-Health Systems Inc. All rights reserved.

# **Behavior Scales: Detailed Scores**

The following table summarizes the results of the parent's assessment of Michaela W, and provides general information about how she compares to the normative group. Please refer to the *Conners Early Childhood Manual* for more interpretation information.

Scale	Raw Score	T-score ± SEM (Percentile)	Guideline	Common Characteristics of High Scorers
Inattention/ Hyperactivity	3	37 ± 3.0 (8)	Low Score (Fewer concerns than are typically reported)	Difficulty with control of attention and/or behavior. May have poor concentration or be easily distracted. May lose interest quickly or have difficulty finishing things. May have high activity levels and difficulty staying seated. May be easily excited, impulsive and/or fidgety.
Defiant/ Aggressive Behaviors (D/A): Total	7	47 ± 4.0 (41)	levels of concern)	May be argumentative, defiant, destructive, or dishonest. May have problems with controlling temper. May have problems with physical and/or verbal aggression.
Defiance/ Temper (D/A subscale)	6	46 ± 4.7 (33)	Average Score (Typical levels of concern)	Difficult. May be argumentative, stubborn, and/or defiant. May be manipulative, moody, whiny, or have poor anger control.
Aggression (D/A subscale)	1	50 ± 4.9 (68)	Average Score (Typical levels of concern)	Aggressive. May fight or bully. May be rude, destructive, and/or dishonest.
Social Functioning/ Atypical Behaviors (SF/AB): Total	11	55 ± 4.2 (76)	Average Score (Typical levels of concern)	Poor and/or odd, unusual social skills. May have difficulty with friendships; socially awkward. May appear disinterested in social interactions. May have difficulty with emotions. May have unusual interests, behaviors and/or language. May show repetitive or rigid behavior.
Social Functioning (SF/AB subscale)	6	51 ± 3.9 (60)	Average Score (Typical levels of concern)	Poor social skills. May have difficulty with body language, social cues, or emotions. May seem rude or unfriendly. May have no friends; may be unliked, unaccepted, or ignored by peers.
Atypical Behaviors (SF/AB subscale)	5	61 ± 7.0 (89)	High Average Score (Slightly more concerns than are typically reported)	Odd and unusual. May have unusual interests and/or language. May have repetitive body movements or play. May be rigid or inflexible. May appear disinterested in social interactions. May have limited emotional expression. May engage in unusual behaviors (e.g., self-harm, pica, tics).
Anxiety	16	68 ± 4.6 (96)	Elevated Score (More concerns than are typically reported)	Anxious, including emotional or physical symptoms. May be fearful or have difficulty controlling worries. May be clingy or easily frightened; may cry easily. Feelings may be easily hurt. May complain of aches/pains. May have sleep difficulties or nightmares.
Mood and Affect	5	53 ± 5.1 (71)	Average Score (Typical levels of concern)	Mood problems may include irritability, sadness, negativity, and anhedonia. May be tearful. May display sad or morbid themes in play.
Physical Symptoms (PS): Total	7	68 ± 6.7 (96)	Elevated Score (More concerns than are typically reported)	Physical symptoms that may have medical/emotional roots. May complain of aches/pains or feeling sick. May have eating issues. May have sleep difficulties or nightmares.
Sleep Problems (PS subscale)	4	66 ± 6.7 (95)	Elevated Score (More concerns than are typically reported)	May have sleep difficulties or nightmares.

Note: SEM = Standard Error of Measurement

Copyright © 2009 Multi-Health Systems Inc. All rights reserved.

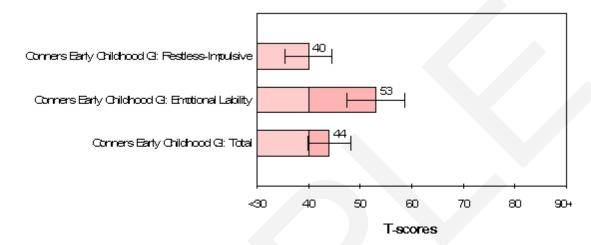


Admin Date: 02/20/2009

Page 6 ver.

# **Conners Early Childhood Global Index**

The following section summarizes the parent's ratings of Michaela W with respect to the Conners Early Childhood Global Index (Conners Early Childhood GI). High scores on the Conners Early Childhood GI tend to describe a child who is moody or emotional. They may also describe a child who is restless, impulsive, or inattentive. The error bars in the following graph represent Standard Error of Measurement (SEM) for the scale score. For information on SEM, see the Conners Early Childhood Manual.



Scale	Raw Score	T-score ± SEM (Percentile)	Guideline	Common Characteristics of High Scorers
Conners Early Childhood GI: Restless- Impulsive	2	40 ± 4.5 (15)	Average Score (Typical levels of concern)	May be easily distracted. May be restless, fidgety, or impulsive. May have trouble finishing things. May distract others.
Conners Early Childhood GI: Emotional Lability	2	53 ± 5.6 (70)	Average Score (Typical levels of concern)	Moody and emotional; may cry, lose temper, or become frustrated easily.
Conners Early Childhood GI: Total	4	44 ± 4.2 (20)	Average Score (Typical levels of concern)	Moody and emotional; restless, impulsive, inattentive.

**Note:** *SEM* = Standard Error of Measurement

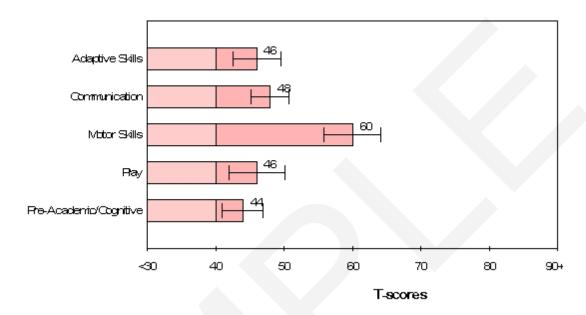


Admin Date: 02/20/2009

Copyright © 2009 Multi-Health Systems Inc. All rights reserved. Page 7

# **Developmental Milestone Scales:** *T***-scores**

The following graph provides *T*-scores for each of the scales. High *T*-scores for the Developmental Milestone scales suggest that the parent has concerns about Michaela W's development. The error bars on each bar represent Standard Error of Measurement (*SEM*) for each scale score. For information on *SEM*, see the *Conners Early Childhood Manual*.



# **Developmental Milestone Scales: Detailed Scores**

The following table summarizes the results of the parent's assessment of Michaela W, and provides general information about how she compares to the normative group. Please refer to the *Conners Early Childhood Manual* for more interpretation information.

Scale	Raw Score	T-score ± SEM (Percentile)	Guideline	Common Characteristics of High Scorers Potential delay in the development of	
Adaptive Skills	11	46 ± 3.5 (36)	Average Score (Typical levels of concern)	Adaptive functioning skills, including dressing, eating/drinking, toileting, personal hygiene, and helping.	
Communication	8	48 ± 2.8 (61)	Average Score (Typical levels of concern)	Expressive and receptive language, including verbal facial, and gestural communication.	
Motor Skills	23	60 ± 4.2 (83)	High Average Score (Slightly more concerns than are typically reported)	Fine and gross motor skills.	
Play	3	46 ± 4.1 (34)	Average Score (Typical levels of concern)	Imaginative and pretend play.	
Pre-Academic/ Cognitive	15	44 ± 3.0 (28)	Average Score (Typical levels of concern)	Knowledge of pre-academic concepts (e.g., shapes, colors, letters, numbers, and body parts), pre-reading skills (e.g., rhyming, name recognition), and early memory/reasoning skills.	

Note: SEM = Standard Error of Measurement

Copyright © 2009 Multi-Health Systems Inc. All rights reserved.



Admin Date: 02/20/2009

Page 8 ver.

## **Other Clinical Indicators**

The following table displays the results from the parent's observations of Michaela W's behavior with regard to specific items that are related to other clinical concerns. Endorsement of these items may indicate the need for further investigation.

Admin Date: 02/20/2009

Item	Item Content Parer		arent's Rating				Recommendation
		0	1	2	3	?	
B 7	Cruelty to Animals	✓					No need for further investigation indicated
B 73	Fire Setting	✓					No need for further investigation indicated
B 102	Perfectionism		✓				No need for further investigation indicated
B 11	Pica	✓					No need for further investigation indicated
B 94	Posttraumatic Stress Disorder	✓					No need for further investigation indicated
B 110	Self-Injury	✓					No need for further investigation indicated
B 41	Specific Phobia	✓					No need for further investigation indicated
B 57	Stealing	✓					No need for further investigation indicated
B 9	Tics: motor	✓					No need for further investigation indicated
B 14	Tics: vocal	✓					No need for further investigation indicated
B 105	Trichotillomania	<b>✓</b>					No need for further investigation indicated

**Parent's rating:** 0 = Not true at all (Never, Seldom); 1 = Just a little true (Occasionally); 2 = Pretty much true (Often, Quite a bit); 3 = Very much true (Very often, Very frequently); ? = Omitted Item.

## **Impairment**

The parent's report of Michaela W's level of impairment in learning/pre-academic, peer interactions, and home settings is presented below.

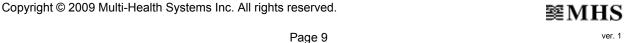
Item	Item Content	Pa	Parent's Rating			ing	Guideline
			1	2	3	?	
IM 1	Learning/Pre-Academic		✓				Problems occasionally seriously affect learning.
IM 2	Peer Interactions		<b>✓</b>				Problems occasionally seriously affect interactions with other children.
IM 3	Home Life	✓					Problems never seriously affect home life.

**Parent's rating:** 0 = Not true at all (Never, Seldom); 1 = Just a little true (Occasionally); 2 = Pretty much true (Often, Quite a bit); 3 = Very much true (Very often, Very frequently); ? = Omitted Item.

## **Additional Questions**

The following section displays additional comments from the parent about Michaela W.

Item Number		Parent's Response
AQ 1	Additional concerns about your child	This item was omitted.
AQ 2	Child's strengths or skills	This item was omitted.



# Conners Early Childhood-P Results and IDEA

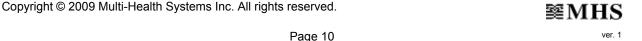
The Conners Early Childhood–P provides information that may be useful to consider when determining whether a child is eligible for early intervention or special education and related services under current U.S. federal statutes, such as the Individuals with Disabilities Education Improvement Act of 2004 (IDEA 2004). The following table summarizes areas of IDEA 2004 categorization that are typically considered when a particular score is elevated. The "At Risk; Follow-up Recommended" column indicates which areas are elevated for Michaela W, suggesting the need for follow-up to determine if she is eligible for services under IDEA 2004 in this particular area.

Admin Date: 02/20/2009

The information in this table is based on IDEA 2004 and general interpretation/application of this federal law. Specific state and local education agencies may have specific requirements that supersede these recommendations. The assessor is reminded to review local policies that may impact decision making. An elevated score is not sufficient justification for IDEA 2004 eligibility. The IDEA 2004 indicates that categorization is not required for provision of services, particularly in the case of early intervention services. In most districts, a child qualifies for early intervention services if there is evidence that he/she is at risk for substantial delays if services are not provided (even if no developmental delays or diagnoses have been documented yet). Please see the *Conners Early Childhood Manual* for further discussion of IDEA 2004.

Content Areas	At Risk; Follow-up Recommended	Possible IDEA Eligibility Category
Behavior Scales		
Inattention/Hyperactivity		DD-Cognitive, DD-Emotional, ED, OHI
Defiant/Aggressive Behaviors (D/A): Total		DD-Emotional, ED
Defiance/Temper (D/A subscale)		DD-Emotional, ED
Aggression (D/A subscale)		DD-Emotional, ED
Social Functioning/Atypical Behaviors (SF/AB):Total		Autism, DD-Cognitive, DD-Emotional, DD-Social, ED, MR/ID
Social Functioning (SF/AB subscale)		Autism, DD-Emotional, DD-Social, ED
Atypical Behaviors (SF/AB subscale)		Autism, DD-Cognitive, DD-Emotional, DD-Social, ED, MR/ID
Anxiety	✓	DD-Emotional, ED, OHI
Mood and Affect		DD-Emotional, ED
Physical Symptoms (PS): Total	✓	DD-Emotional, ED, OHI
Sleep Problems (PS subscale)	✓	DD-Emotional, ED, OHI
Developmental Milestone Scales		
Adaptive Skills		DD-Adaptive, MR/ID
Communication		Autism, DD-Communication, S/L
Motor Skills		DD-Physical, OHI
Play		Autism, DD-Cognitive, MR/ID
Pre-Academic/Cognitive		DD-Cognitive, DD-Communication, MR/ID, LD, S/L
Other Clinical Indicators		
Cruelty to Animals		ED
Fire Setting		ED
Perfectionism		Autism, DD-Emotional, ED
Pica		Autism, ED, MR/ID, OHI
Posttraumatic Stress Disorder		ED
Self-Injury		Autism, DD-Cognitive, DD-Emotional, ED, MR/ID
Specific Phobia		ED
Stealing		ED
Tics		OHI
Trichotillomania		ED
DD - Dovolonmental Dolay: ED - Emotional Disturbance	I D - Cresifie I sem	ing Disability MD/ID - Mantal Detardation/Intellectual

DD = Developmental Delay; ED = Emotional Disturbance; LD = Specific Learning Disability; MR/ID = Mental Retardation/Intellectual Disability; OHI = Other Health Impairment; S/L = Speech or Language Impairment.



## **Item Responses**

The parent marked the following responses for items on the Conners Early Childhood-P.

### **Behavior Scales**

Item	Parent's Rating	Item	Parent's Rating								
B1.	2	B20.	0	B39.	2	B58.	0	B77.	0	B96.	2
B2.	2	B21.	3	B40.	1	B59.	1	B78.	1	B97.	1
B3.	1	B22.	0	B41.	0	B60.	0	B79.	0	B98.	1
B4.	2	B23.	0	B42.	0	B61.	0	B80.	1	B99.	1
B5.	1	B24.	1	B43.	1	B62.	1	B81.	0	B100.	2
B6.	0	B25.	2	B44.	3	B63.	1	B82.	0	B101.	0
B7.	0	B26.	0	B45.	1	B64.	0	B83.	1	B102.	1
B8.	1	B27.	1	B46.	2	B65.	0	B84.	1	B103.	2
B9.	0	B28.	3	B47.	0	B66.	2	B85.	2	B104.	3
B10.	0	B29.	1	B48.	1	B67.	0	B86.	0	B105.	0
B11.	0	B30.	1	B49.	0	B68.	0	B87.	0	B106.	1
B12.	1	B31.	0	B50.	0	B69.	0	B88.	0	B107.	1
B13.	2	B32.	1	B51.	0	B70.	1	B89.	0	B108.	0
B14.	0	B33.	1	B52.	1	B71.	0	B90.	0	B109.	1
B15.	0	B34.	0	B53.	0	B72.	1	B91.	0	B110.	0
B16.	1	B35.	0	B54.	1	B73.	0	B92.	1		
B17.	0	B36.	0	B55.	0	B74.	0	B93.	3		
B18.	0	B37.	0	B56.	2	B75.	1	B94.	0		
B19.	2	B38.	1	B57.	0	B76.	0	B95.	0	]	

**Parent's rating:** 0 = Not true at all (Never, Seldom); 1 = Just a little true (Occasionally); 2 = Pretty much true (Often, Quite a bit); 3 = Very much true (Very often, Very frequently); ? = Omitted Item.

# **Developmental Milestone Scales**

Copyright © 2009 Multi-Health Systems Inc. All rights reserved.

Item	Parent's Rating										
DM1.	2	DM14.	0	DM27.	1	DM40.	1	DM53.	2	DM66.	1
DM2.	2	DM15.	1	DM28.	1	DM41.	1	DM54.	1	DM67.	0
DM3.	2	DM16.	2	DM29.	2	DM42.	2	DM55.	2	DM68.	0
DM4.	0	DM17.	2	DM30.	2	DM43.	0	DM56.	2	DM69.	1
DM5.	0	DM18.	2	DM31.	0	DM44.	2	DM57.	1	DM70.	2
DM6.	1	DM19.	2	DM32.	2	DM45.	2	DM58.	2	DM71.	0
DM7.	2	DM20.	2	DM33.	1	DM46.	2	DM59.	1	DM72.	0
DM8.	2	DM21.	0	DM34.	1	DM47.	2	DM60.	0	DM73.	0
DM9.	1	DM22.	0	DM35.	2	DM48.	1	DM61.	1	DM74.	2
DM10.	0	DM23.	2	DM36.	2	DM49.	2	DM62.	2	DM75.	1
DM11.	1	DM24.	1	DM37.	1	DM50.	1	DM63.	0	IM1.	1
DM12.	1	DM25.	1	DM38.	1	DM51.	1	DM64.	2	IM2.	1
DM13.	1	DM26.	1	DM39.	2	DM52.	1	DM65.	0	IM3.	0

Parent's rating (DM items): 0 = No (Never or rarely); 1 = Sometimes; 2 = Yes (Always or almost always); ? = Omitted item.

**Parent's rating (IM items):** 0 = Not true at all (Never, Seldom); 1 = Just a little true (Occasionally); 2 = Pretty much true (Often, Quite a bit); 3 = Very much true (Very often, Very frequently); ? = Omitted item.

Date printed: June 08, 2009

**End of Report** 



Admin Date: 02/20/2009

Page 11 ver.

# Conners Early Childhood Feedback Handout for Parent Ratings

Admin Date: 02/20/2009

Child's Name: Michaela W

Child's Age: 2 years and 11 months

Date of Assessment: February 20, 2009

Parent's Name: Mrs. W

Assessor's Name: ES

This feedback handout explains scores from parent ratings of this child's behaviors and feelings as assessed by the Conners Early Childhood–Parent form (Conners Early Childhood–P). This section of the report may be given to parents (caregivers) or to a third party if parental consent is granted.

#### What is the Conners Early Childhood?

The Conners Early Childhood is a set of rating scales used to gather information about young children. The Conners forms were developed by Dr. Conners, an expert in child behavior, and can be completed by parents and teachers (or childcare providers). Research has shown that the Conners scales are reliable and valid, which means that you can trust the scores that are produced by the parent's ratings.

#### Why do parents complete the Conners Early Childhood?

Information from parents (or guardians) about their child's behavior and feelings is extremely important, as parents generally know their child better than anyone else. Parents can describe their child's behaviors in a number of different situations, including the home and community.

The Conners Early Childhood is typically used to better understand a child's difficulties and find a way to help. The Conners Early Childhood can also be used for a child receiving treatment to see if the child is improving. Sometimes the Conners Early Childhood is used as a routine check, even when the child does not appear to have a problem. If you are not sure why the parent was asked to complete the Conners Early Childhood, please ask the assessor listed at the top of this feedback form.

#### How does the Conners Early Childhood work?

For the first part of the form, the parent described Michaela W's emotions and behaviors by marking 110 items to show how well each statement described Michaela W or how often Michaela W displayed each emotion/behavior in the past month. On the second part of the form, the parent marked 75 developmental milestones to describe how often Michaela W shows each skill without help. The parent's responses to these statements were combined into several groups of items. Each group of items describes a certain type of emotion (for example, anxiety), behavior (for example, hyperactivity) or developmental area (for example, communication). The parent's responses were compared with what is expected for girls who are the same age as Michaela W, to tell how similar Michaela W is to her peers. This information helps the assessor know if Michaela W is having more difficulty in a certain area than other girls who are the same age.

## Results from the Conners Early Childhood-Parent Form

The assessor who asked the parent to complete the Conners Early Childhood will help explain these results and answer any questions you might have. Remember, these scores were calculated from how the parent described Michaela W in the past month. The parent ratings are supposed to let the assessor know how Michaela W acts at home and in the community. The results from parent ratings on the Conners Early Childhood should be combined with other important information, such as interviews with Michaela W's parent, other test results, and observations of Michaela W. All of the combined information is used to determine if Michaela W needs help in a certain area and what kind of help is needed.

As you go through the results, it is very helpful to share any additional insights that you might have, make notes, and freely discuss the results with the assessor. If the results do not make sense to you, you should let the assessor know so that you can discuss other possible explanations.



Page 1 ver.

雞MHS

Remember that the parent's responses to all of the items were combined into groups of possible problem areas. The following tables list the main topics covered by the Conners Early Childhood—Parent form. These scores were compared with other girls who are the same age as Michaela W. This gives you information about whether the parent described typical or average levels of concern (that is, "not an area of concern") or if the parent described "more concerns than average" for girls who are the same age as Michaela W.

#### **Emotions and Behaviors**

The tables below summarize the parent's observations of Michaela W's emotions and behaviors. The tables also give you examples of emotional and behavioral issues that are included in each possible problem area. Michaela W may not show *all* of the problems in an area; it is possible to have "more concerns than average" even if only *some* of the problems are happening. Also, it is possible that the parent may describe typical or average levels of concern even if Michaela W is showing *some* of the problems in an area.

Inattention/Hyperactivity

vot an area of concern	More concerns than average (elevated score)	Problems that may exist if there are more concerns than average
✓		Poor attention and concentration. Loses interest, doesn't finish things. High activity levels, fidgets, impulsive.

**Defiant/Aggressive Behaviors** 

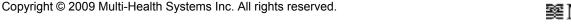
Not an area of concern	laverage	Problems that may exist if there are more concerns than average
✓		Doesn't follow directions, loses temper; physical and/or verbal aggression.
✓		Argumentative, stubborn, defiant, manipulative, whiny, and/or moody; poor anger control.
✓		Fighting; bullying; rude, destructive, and/or dishonest.

Social Functioning/Atypical Behaviors

Not an area of concern	More concerns than average (elevated score)	Problems that may exist if there are more concerns than average
<b>✓</b>		Lacks good friendships; socially awkward. Difficulty with emotions. Unusual interests, behaviors and/or language. Repetitive or rigid behavior.
✓		Poor social skills; difficulty with body language, social cues, and/or emotions; unfriendly or rude; social isolation.
<b>✓</b>		Odd/unusual personality, interests, and/or language. Repetitive body movements or play; rigid/inflexible/unusual behavior. Limited emotional expression; disinterested in social interactions.

Anxiety

Not an area of concern	More concerns than average (elevated score)	Problems that may exist if there are more concerns than average
	✓	Emotional symptoms of anxiety (fearful, difficulty controlling worries, clingy, easily frightened, cries easily, feelings easily hurt). Physical symptoms of anxiety (aches/pains; sleep difficulties).



Page 2



Admin Date: 02/20/2009

#### **Mood and Affect**

Not an area of concern	averaue	Problems that may exist if there are more concerns than average
<b>✓</b>		Irritability, sadness, negativity, and lack of interest/pleasure; tearfulness; sad or morbid themes in play.

### **Physical Symptoms**

More concerns than average (elevated score)	Problems that may exist if there are more concerns than average
✓	Complains of aches/pains or feeling sick; eating or sleeping issues.
✓	Sleep difficulties or nightmares.

## **Developmental Milestones**

The tables below summarize the parent's observations of Michaela W's developmental milestones. The tables also give you examples of the skills that are included in each developmental area. Michaela W may not have delays in *all* aspects of an area; it is possible to have "more concerns than average" even if only *some* of the skills are delayed. Also, it is possible that the parent may describe typical or average levels of concern even if Michaela W is showing *some* delays in an area.

### **Self-Care**

Not an area of concern	Skills included in developmental area
✓	Dressing, eating & drinking, toileting, personal hygiene, and helping.

#### Communication

(good/everge concern	More concerns than average (elevated score)	Skills included in developmental area
✓		Explaining and understanding with spoken language, facial expressions, and gestures.

### **Physical Movement**

Not an area of concern	Skills included in developmental area
<b>✓</b>	Using fingers and body to do things like drawing and jumping.

### **Play**

Not an area of concern	More concerns than average (elevated score)	Skills included in developmental area
<b>✓</b>		Imaginative and pretend play.

### Thinking and Learning

Not an area of concern	More concerns than average (elevated score)	Skills included in developmental area
✓		Learning important concepts like shapes, colors, letters, numbers, and body parts. Showing pre-reading skills. Using early memory and reasoning skills.

Copyright © 2009 Multi-Health Systems Inc. All rights reserved.



Admin Date: 02/20/2009

It is important to discuss these results with the assessor listed at the top of this feedback handout. This feedback handout only describes results from the Conners Early Childhood-Parent form. A checkmark in the "more concerns than average" box does not necessarily mean that Michaela W has a serious problem and is in need of treatment. Conners Early Childhood results must be combined with information from other sources and be confirmed by a qualified clinician before concluding that an actual problem exists.

### **Response Style Analysis**

Information about the rater's response style should be considered when the assessor reviews the results with you.

### **Impairment**

When asked to rate whether the problems described on the Conners Early Childhood-Parent form affected the child's functioning, the parent responded:

The parent indicated that Michaela W's problems occasionally seriously affect her learning.

The parent indicated that Michaela W's problems occasionally seriously affect her interactions with other

The parent indicated that Michaela W's problems never seriously affect her home life.



Admin Date: 02/20/2009

Page 4

Copyright © 2009 Multi-Health Systems Inc. All rights reserved.